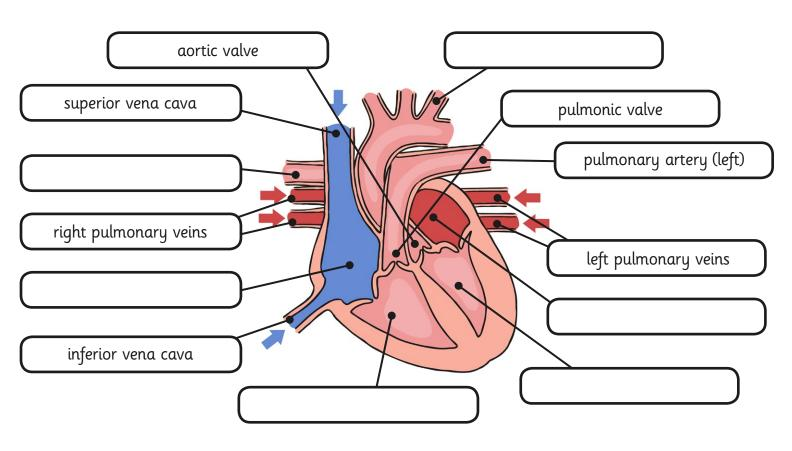
*

Parts of the Circulatory System

Label the heart diagram using the key words. Some parts have been labelled for you

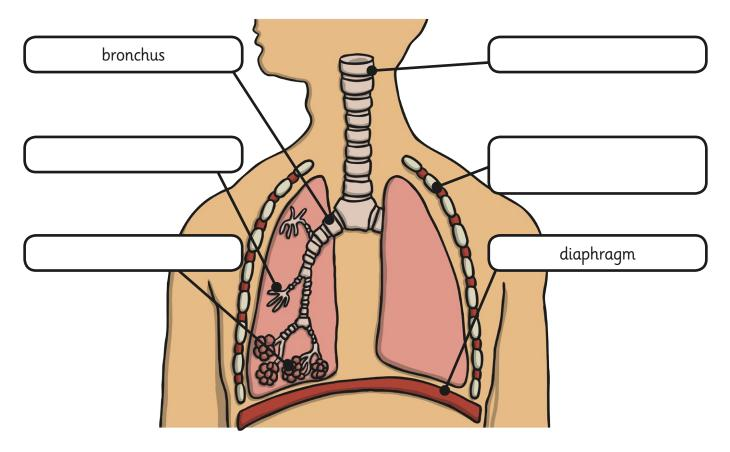


Key Words: aorta, right atrium, left ventricle, pulmonary artery (right), left atrium, right ventricle





Label the lung diagram using the key words. Some parts have been labelled for you.



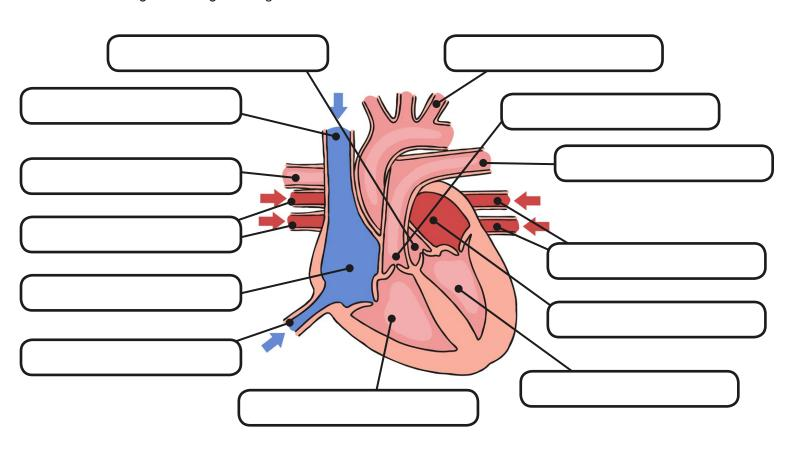
Key Words: diaphragm, trachea, bronchiole, air sacs (alveoli), bronchus, intercostal muscles and ribs





900

Label the heart diagram using the key words.

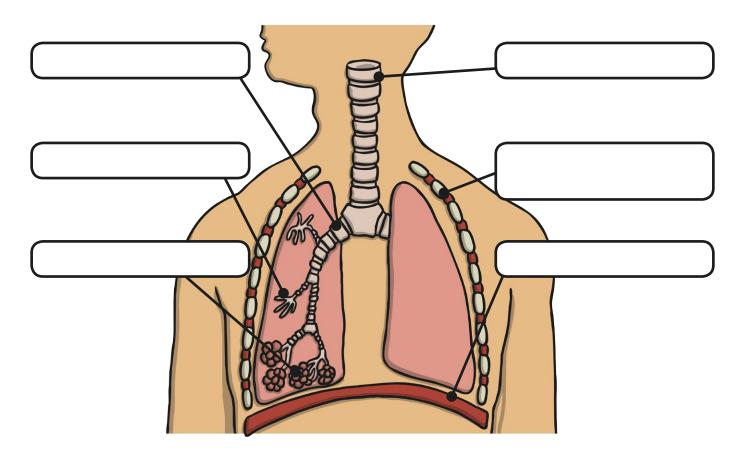


Key Words: aorta, right atrium, left ventricle, pulmonary artery (right), left atrium, right ventricle, right pulmonary veins, pulmonary artery (left), left pulmonary veins, superior vena cava, inferior vena cava, pulmonic vein, aortic valve.





Label the lung diagram using the key words.



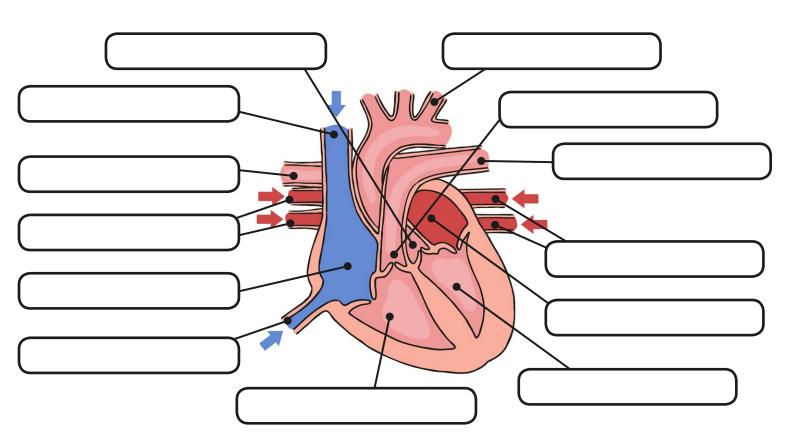
Key Words: trachea, bronchiole, air sacs (alveoli), intercostal muscles and ribs





رممو

Label the heart diagram using the key words.

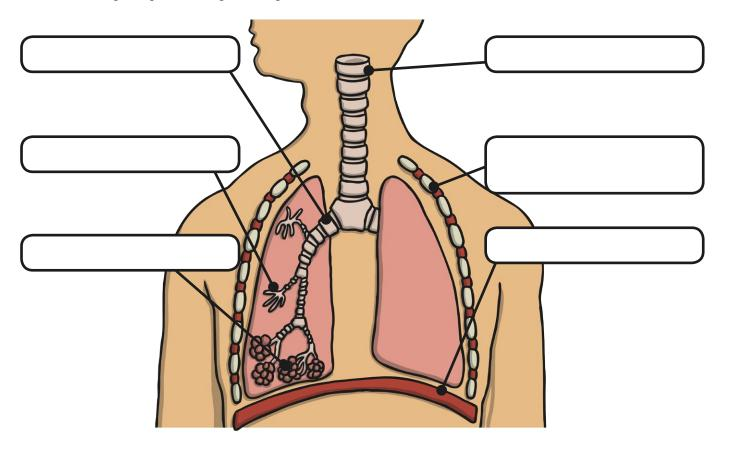


Key Words: aorta, right atrium, left ventricle, pulmonary artery (right), left atrium, right ventricle, right pulmonary veins, pulmonary artery (left), left pulmonary veins, superior vena cava, inferior vena cava, pulmonic vein, aortic valve.





Label the lung diagram using the key words.



Key Words: diaphragm, trachea, bronchiole, air sacs (alveoli), bronchus, intercostal muscles and ribs

What are the functions of the parts of the circulatory system?
The function of the heart is
The function of the lungs is
The function of the blood vessel is

